FINANCIAL REVIEW

Revenue (RM'000)

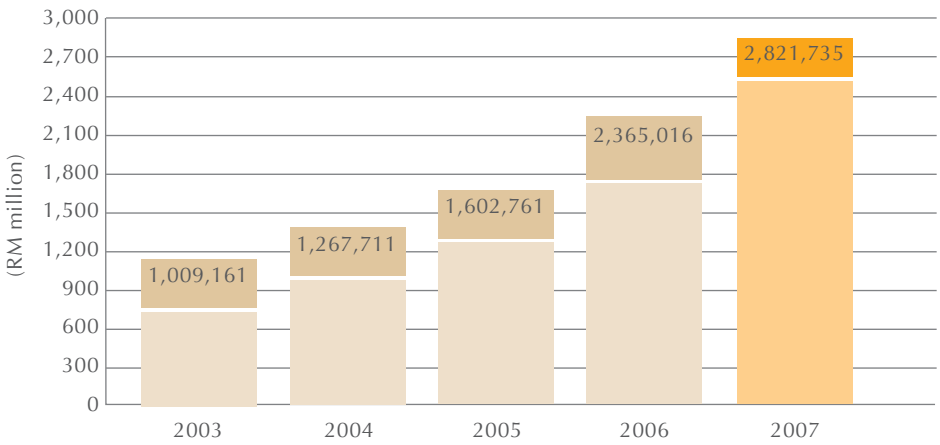

Profit / (Loss) Before Taxation (RM'000)

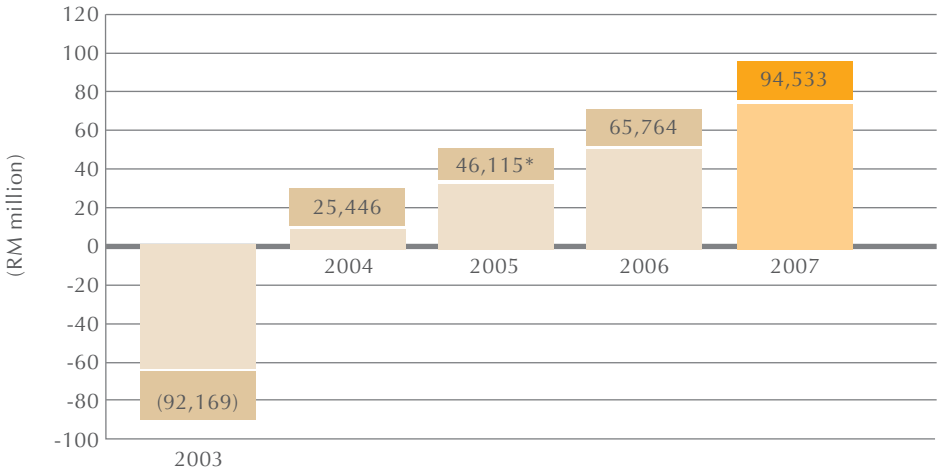

FINANCIAL REVIEW (CONT'D)

Earnings / (Loss) Per Share (Sen)

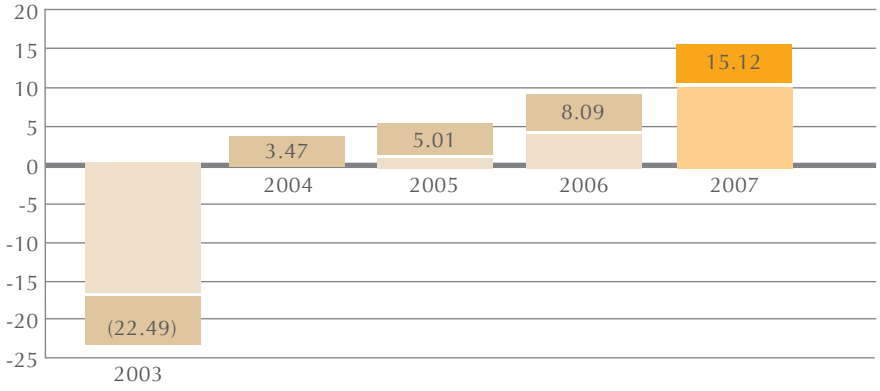

Total Assets Employed (RM'000)

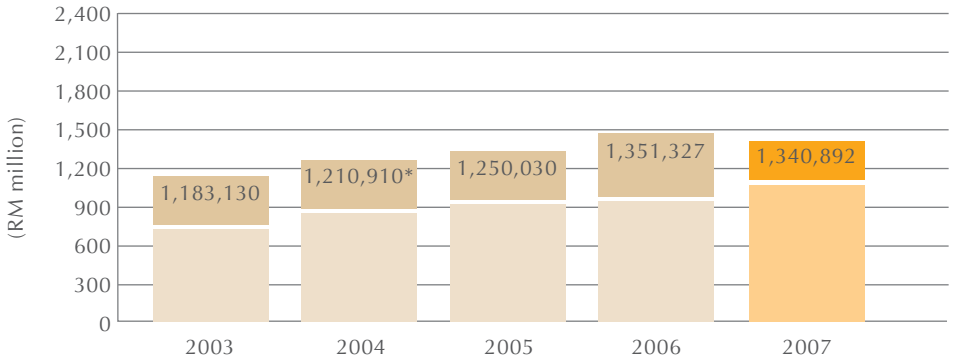

	2003	2004	2005	2006	**2007**
Revenue (RM'000)	1,009,161	1,267,711	1,602,761	2,365,016	**2,821,735**
Profit/(Loss) Before Taxation (RM'000)	(92,169)	25,446	46,115*	65,764	**94,533**
Earnings/(Loss) Per Share (Sen)	(22.49)	3.47	5.01	8.09	**15.12**
Total Assets Employed (RM'000)	1,183,130	1,210,910*	1,250,030	1,351,327	**1,340,892**

*restated